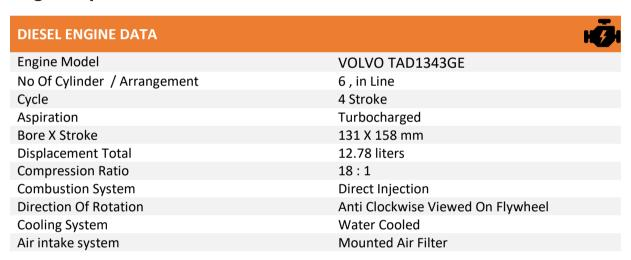


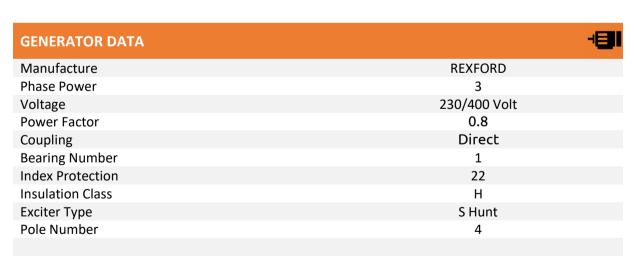






#### **Engine Specifications**











## **GV 380**

Rating 50 Hz (1500 RPM)	KVA	KW
Continuous (C)		
Prime (P)	380	304
Standby (S)	418	334

# Wet Oil Dipstick Full Flow Oil Filter Of Spin On Type By Pass Oil Filler Of Spin On Type Oil Cooler, Side Mounted Low Noise Oil Sump Total Lubrication Capacity 36 Liters



Total coolant capacity	24 Liters
FUEL SYSTEM	
Washable Fuel Prefilter With Water Separator	
Rotary Low-Pressure Fuel Pump	
Fuel Filter Of Disposable Type	
Fuel Consumption	192 g/kwh @ 100% Prime Power 194 g/kWh @ 100% Standby Power

## ELECTRICAL EQUIPMENT Alternator 80A / 24 V

Starter Motor 7.0kw, 24 V

#### **SAFETY DEVICE**

Low Oil Pressure

High Water Temperature and Overspeed







## **GV 380**

### Weight & Dimensions

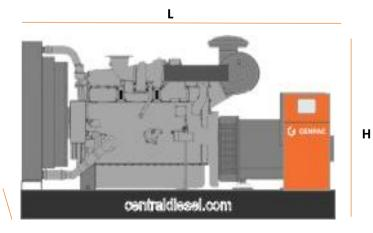
DIMENSION		OPEN	SILENT
Length	mm	3600	4000
Width	mm	1200	1400
Height	mm	2550	2060
Weight	Kg	3878	5122

L









www.centraldiesel.com